

SQ CHEETAH 125 TECHNICAL SPECIFICATIONS



VERSION 3 / 2013 UPDATED JANUARY 3rd, 2013



DOCUMENT UPDATE SCHEDULE

It is certified that the updates listed below have been approved by the Australian Karting Association and have been incorporated into the document under the relevant rule numbers.

VERSION NUMBER	DESCRIPTION	UPDATED BY	DATE
1	Addition to preamble; 'The use of thermal' approved by NKC PV2012/04 16-2-2012	Brian Sparrow	1-1-2012
1	Addition to preamble; 'The use of anti friction' approved by NKC PV2012/04 16-2-2012	Brian Sparrow	1-1-2012
2	Addition to the above rule 'OEM pistons are exempt. approved by NKC PV2012/04 16-2-2012	Brian Sparrow	5-1-2012
3	Addition of rule SQ 1.02 'Non-tech Items' approved by NKC March, 2012	Brian Sparrow	3-1-2013



Preamble:

The following are the Technical Specifications for the SQ CHEETAH 125 engine, as approved by the Australian Karting Association.

This engine is approved for use in the following classes.

- Junior Performance
- Tag 125
- Restricted 125
- Open Performance

Unless otherwise specified, the engines must be original in all their components according to the SQ CHEETAH 125 drawings.

Any removal, addition or polishing of material is strictly forbidden. Sandblasting, glass bead blasting, peening, acid etching, spark eroding and/or any other method of metal removal or displacement is not allowed.

The use of thermal barrier coatings / ceramic coatings on or in the engine / engine components and on or in exhaust components is prohibited.

The use of anti friction coatings on or in the engine / engine components is prohibited. OEM pistons are exempt. ANY ALTERATIONS / MODIFICATIONS ARE STRICTLY PROHIBITED EXCEPT AS SPECIFICALLY AUTHORISED WITHIN THESE SPECIFICATIONS.

IF THESE SPECIFICATIONS DO NOT SAY YOU CAN MAKE A MODIFICATION, THEN YOU CANNOT.

SQ 1.01

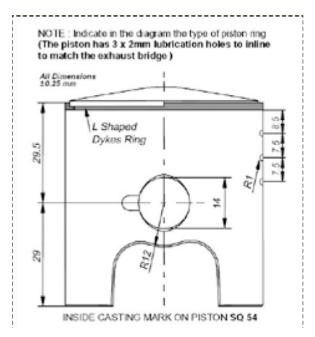
A - Characteristics	T	C - Materials	
Cylinder volume	124.6cc	Cylinder wall	Alloy Nikasil
Bore	54.00	Cylinder	Alloy
Theoretical max. bore	54.288	Cylinder head	Alloy
Stroke	54.00	Crankcase / sump	Alloy
Cooling system	Water	Connecting rod	SQ Forged
Air admission system	Tillotson HL-360a		
No of carburetion systems	1	D - Tolerances	
No of transfer ports in the cylinder	3	Opening angles	+/- 2 degrees
N ^o of exhaust ports	2	Combustion chamber volume	10cc min.
Shape of combustion chamber	Spherical 13 degrees	Angles	+/- 2 degrees
Volume of the combustion chamber	10cc	Stroke	+/- 0.5mm
Length between of the axis of connecting rod	102mm	Length between axis of connecting rod	+/-0.3mm
Ignition make	SQ – Bright Spark	Dimensions on machined surface	
Ignition model	SQ – Bright Spark	< 25mm 25-60mm	+/- 0.5mm +/-0.8mm
B – Opening angles	*	> 60mm	+/- 1.5mm
Inlet	N/A	Dimensions on rough cast surface	
Transfer	122 Max. Transfer 128 Max. Boost	< 25mm	+/- 1mm
Exhaust	171 Max. Exhaust	25-60mm	+/-1.5mm
Inlet opens before TDC	N/A	> 60mm	+/- 3mm
Inlet closes before LDC	N/A		

Version 3 / 2013 Updated January 3rd, 2013



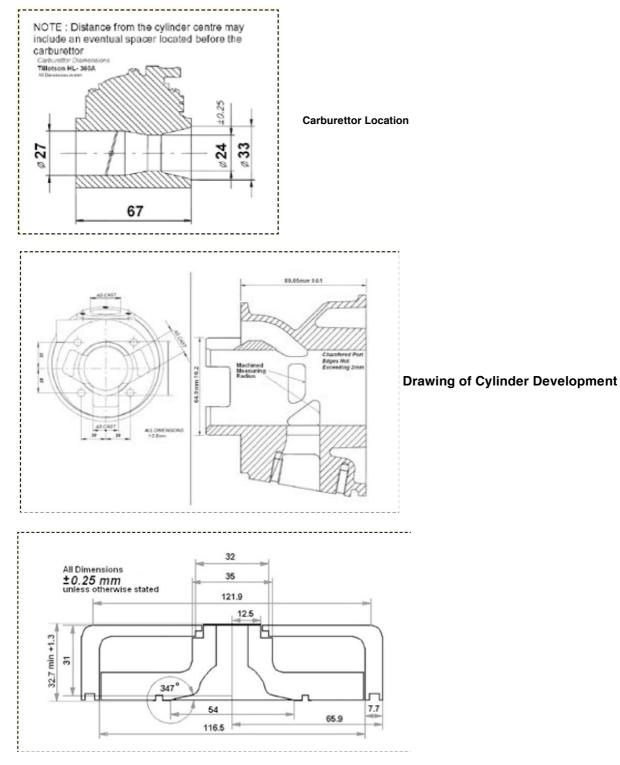
E - Piston				
N ^o of piston rings	1 (L shaped Dykes			
Overall length	58.5 mm			
Radius of crown	13 degrees OEM			
Crown to pin	29.5 mm+/- 0.25mm			
F – Piston Pin (Gudgeon)				
Material	Metal - Magnetic			
Length	43.8 mm			
Inside diameter	9.25 mm			
Outside diameter	14 mm			

Exhaust and Inlet Timing Reading Lines



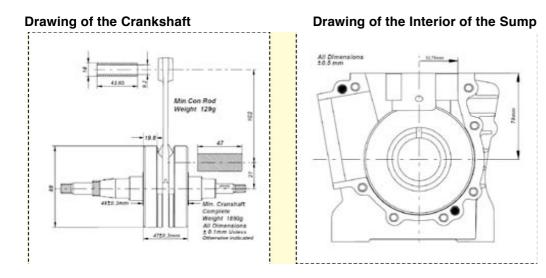
G - Gaskets			
Any			
0.1 mm			
2 mm			
No Gasket - Has O-			
N/A			
N/A			



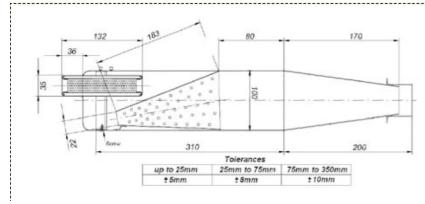


Drawing of the Combustion Chamber and Cylinder Head

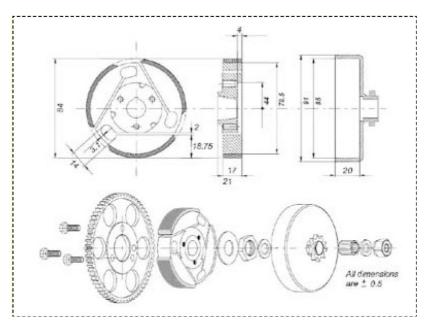




Drawing of Silencer and Components



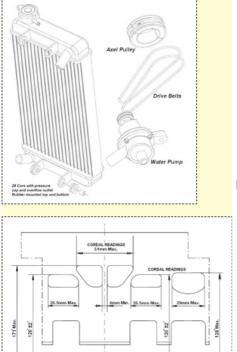
Clutch Description and Sketch of Parts



Version 3 / 2013 Updated January 3rd, 2013

Page 6 of 7





Radiator Description and Sketch of Parts

SQ Cheetah engine must have "machined scallops" in the roof of the two exhaust ports and two main transfer ports.

SQ 1.02 Non-Tech Items:

PORT OPEN DURATI

LAP

- 1.
- The colour of the cylinder head cover.